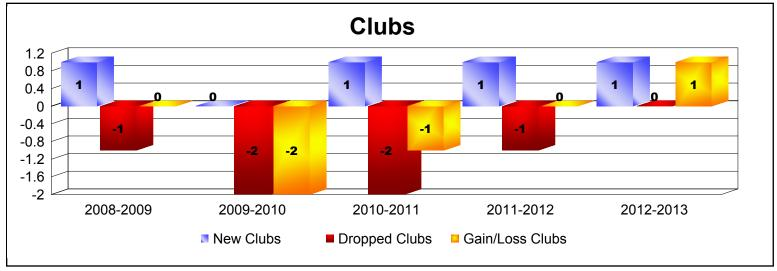
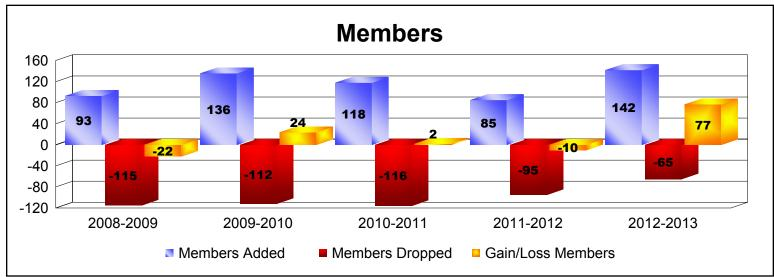
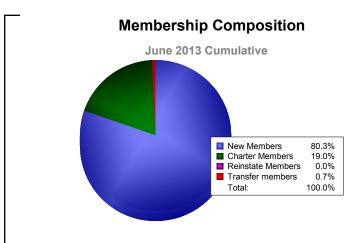
District D 3

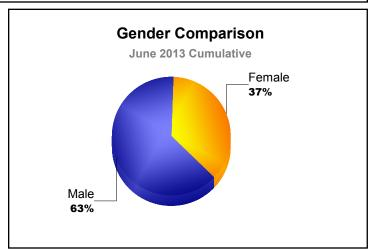
As of June 2013 Cumulative

Year	New Clubs	Dropped Clubs	Gain/ Loss Clubs	New Members	Charter Members	Reinstate Members	Transfer Members	Total Member Added	Total Members Dropped	Gain/ Loss Members
2008-2009	1	-1	0	59	20	11	3	93	-115	-22
2009-2010	0	-2	-2	99	0	36	1	136	-112	24
2010-2011	1	-2	-1	72	41	3	2	118	-116	2
2011-2012	1	-1	0	60	22	3	0	85	-95	-10
2012-2013	1	0	1	114	27	0	1	142	-65	77
Average	1	-1	0	81	22	11	1	115	-101	14









MBR0065 Page 1 of 1 9/12/2013 11:21:35AM